SWITCHING OSOLUTIONS

MSD



DESCRIPTION

A miniature pressure switch with high proof pressures ideal for mobile and other harsh applications. It is a well sealed design that offers ingress protection to IP68 when paired with the flying lead option. It is offered with a variety of mechanical and electrical terminations for easy integration.

FEATURES

- Silver nickel alloy contacts
- Diaphragm/piston combination
- High ingress protection
- Compact body
- Gold contact available

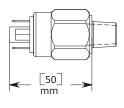
APPLICATIONS

- Industrial tools
- Garbage trucks
- Brake pressure switch

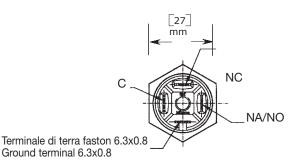
Specifications			
Electrical	100 VA,		
Switch Type	Blade Contact		
Protection	Exposed Terminals - IP00 (IP68 Available)		
Temperature Range	-20°F to 180°F (-29°C to 82°C) Nitrile		
Mechanical Range	1,000,000 Cycles @ 1000 PSI (69 BAR)		
Diaphragm Material	Standard: Nitrile Optional: Viton, EPDM, HNBR		
Housing Material	Zinc Plated Steel (Optional Stainless Steel)		
Maximum Overpressure	9000 PSI (600 BAR)		
Repeatability	+/- 3% of full set point range		
Weight	0.16 lbs (0.07 kg)		

Pressure Range					
Model	Adjustment Range				
	PSI	BAR			
1	14.5-58	1-4			
2	72.5-217.5	5-15			
3	23.2-580	1.6-40			
4	594.5-1015	41-70			
5	1029-1450	71-100			

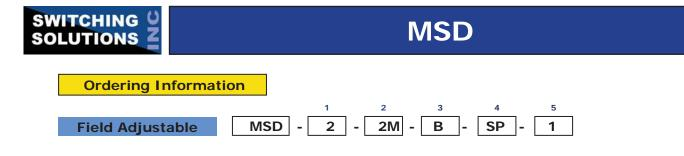
Dimensions



SP 1/4" Spades



Wiring	g Code		
CONTACT	FLYING LEADS	FLWF / FLWM WEATHERPACK	FLDR / FLDP DEUTSCH RECEPTACLE / PLUG
COMMON	BLACK	PIN A	PIN 1
NORMALLY CLOSED	BLACK	PIN B	PIN 2
NORMALLY OPEN	BLACK	PIN B	PIN 2



2

4

1

Thread Options:

2M - 1/8 NPT male

Pressure Selection:

PSI

14.5-58

72.5-217.5

23.2-580

594.5-1015

1029-1450

Model

1

2

3

4

5

Field Adjustable - Select Model Code

Adjustment Range

BAR

1-4

5-15

16-40

41-70

71-100

- 4M 1/4 NPT male
- 2G 1/8 BSPP male, G1/8
- 4G 1/4 BSPP male, G1/4
- 4S 7/16-20 SAE male, with O-ring seal
- 6S 9/16-20 SAE male, with O-ring seal
- M10 M10 X 1.0 male
- M12 M12 X 1.5 male

3 - Circuit:

- A SPST (Normally Open)
- B SPST (Normally Closed)
- c SPDT (Single Pole Double Throw : Normally Open and Normally Closed)

OR

- Electrical Termination:

- FL Flying Lead 18" long, 18 AWG, IP68 Cap is standard with this option
- FLWF Flying Lead Weatherpack connector, female, 10" long leads
- FLWM Flying Lead Weatherpack connector, male, 10" long leads
- FLDP Flying Lead Deutsch connector, plug, 10" long leads
- **FLDR** Flying Lead Deutsch connector, receptacle, 10" long leads
- SP 1/4" Spade

5 - Options:

- 1 Viton® Diaphragm
- EPDM Diaphragm
- 4 HNBR Diaphragm
- 7 Gold Contact, 0.4 VA, 30 VDC
- 20 Seal Adjustment Screw
- 30 Rubber Boot Removable (Excludes IP68 Cap if selected)
- OC Oxygen Cleaned Switches
- SR Snubber

Note: Please see page 42 for other available options

Insert set point value XXX followed by: R, F, BR, or BF

Description

PSI Rising Pressure

PSI Falling Pressure

BAR Rising Pressure

BAR Falling Pressure

Direction

R

F

BR

BF

Set point

XXXX